HKELLER

DATA COLLECTOR FOR WATER LEVELS

DCX-22 AA

100% WATERPROOF, AIR PRESSURE COMPENSATED

The data collector DCX-22 AA measures and records ground water levels using KELLER's two sensor AA-technology (absolute-absolute). The submersible depth sensor measures the water level. Barometric pressure variations are measured and compensated with the built-in waterproof air pressure sensor which is mounted in the electronics housing at the top of the borehole. There are no ventilation tubes; this means the DCX-22AA data logger is very rugged and suitable for reliable applications in humid and wet environments. Even short periods of immersion and flooding will not cause a problem.

The electronics housing is mounted at the top of the borehole to give easy access for data downloading. The level sensor (diameter 22 mm) is connected via a sealed cable to the bottom of the electronics housing. Installation is quick and simple, using fixing devices in various sizes, suitable for cap lock units of different manufacturers and for well access points starting from 1" (caps starting at 2" include a hole to lower a dip meter). Thus enabling measuring stations to be set up at considerably lower costs compared to conventional systems.

The electronics employ the latest microprocessor technology, which give high accuracy and resolution for the pressure and temperature signals from both the depth sensor and the barometric sensor. The measured values are mathematically compensated for all linearity and temperature errors of the pressure sensors.

The use of a non-volatile memory ensures high data security.

The modular design of the DCX-22 AA offers the user the two options for collecting the data. Standard design requires the user to visit the location, connect via data-cable and download data. The optional ARC-1 unit allows the transmission of data, and instructions (re-programming) to the data-collector from / to a remote location. The data can be sent to any mobile phone as a short message (SMS).

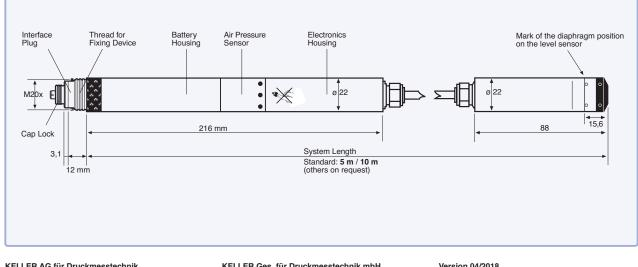
OPTIONS

ARC-1 Data transmission module (see separate datasheet ARC-1)





Integrated air pressure sensor with diaphragm protection



KELLER AG für Druckmesstechnik CH-8404 Winterthur S∞ +41 52 235 25 25 ∑ info@keller-druck.com

Version 04/2018 Änderungen vorbehalten Unternehmen zertifiziert nach ISO 9001 www.keller-druck.com





SPECIFICATIONS

Measuring-/ Pressure Ranges	8001800 mbar abs. for ranges up to 5 mWC (System Length: 5 m) 8002300 mbar abs. for ranges up to 10 mWC (System Length: 10 m)		
Supply Battery Life * Output Electrical Connection	Lithium-Battery 3,6 V (Type AA) 10 years @ 1 measurement/hour RS 485 digital Fischer DEE 103A054	Temperature Measurement Shortest Measuring Range Memory	Accuracy typ. ±0,5 °C 1x per second 57'000 measuring values @ storage interval ≤ 15 s, otherwise 28'000 measuring values (always with attributed time)
Pressure Sensor Specification Linearity Comp. Temperature Range Error Band ** Resolution Long Term Stability	IS (for level sensor respectively air pressure sensor) typ. 0,02 %FS -1040 °C typ. 0,05 %FS *** max. 0,1 %FS max. 0,0025 %FS typ. 0,5 mbar	Material Weight: Housing / Probe Tolerance System Length	Stainless steel 316L (DIN 1.4435) O-Ring: Viton® ≈ 335 g / ≈ 200 g (without cable) ± 2 cm
* exterior influences could reduce batte	ry life ** Linearity + Temperature Error	*** optional max. 0,05 %FS	

LOGGER 5

The Logger 5 software makes it possible to configure and read autonomous KELLER data loggers. This software assists users during measurements in the field, with processing the data and also with forwarding it to partners or end customers.

Measurement data can be displayed in graphic form, exported, compensated for air pressure or converted into different units. The online function displays the current device values.

The software is included in the scope of delivery for the interface converter cables, or it can be downloaded free of charge at www.keller-druck.com.

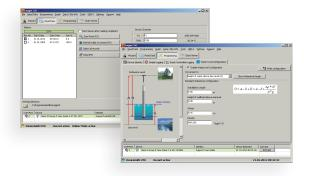
· Supports Windows operating systems

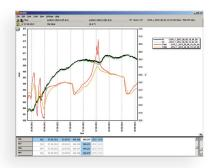
Overview of functions: Logger 5

- Pressure and temperature channels, selectable
- Adjustable measurement interval (1s...99 days)
- Averaging with selectable number of measurements
- Recording modes:
 - continuous interval measurement
 - · event-controlled recording:
 - \cdot recording starts when value is exceeded
 - · recording starts when value is undercut
 - \cdot recording starts when value changes
 - \rightarrow combination of continuous and event-controlled recording is possible
- Adjustment of pressure zero point
- Start measurements immediately or at a set time
- Data storage: linear or ring-type memory
- Battery status display
- Online display of measuring channels
- Management of notifications and images for stations

Processing and forwarding measurement data

- Graphic display of measurement data
- Simple export of measurement data and graphics (supports Microsoft Office and these file formats: CSV-1, CSV-2, XML, Hydras, TNO, Wiski, BNA)
- Generation of measurement reports
- Station information stored in SQ Lite database





KELLER AG für Druckmesstechnik CH-8404 Winterthur C +41 52 235 25 25 info@keller-druck.com

KELLER Ges. für Druckmesstechnik mbH D-79798 Jestetten C +49 7745 9214 0

eurocenter@keller-druck.com

Version 04/2018 Änderungen vorbehalten Unternehmen zertifiziert nach ISO 9001